THE LINDELL Architectural Styles



Classic Colonial




Colonial



Traditional



French Colonial



Williamsburg



Provincial

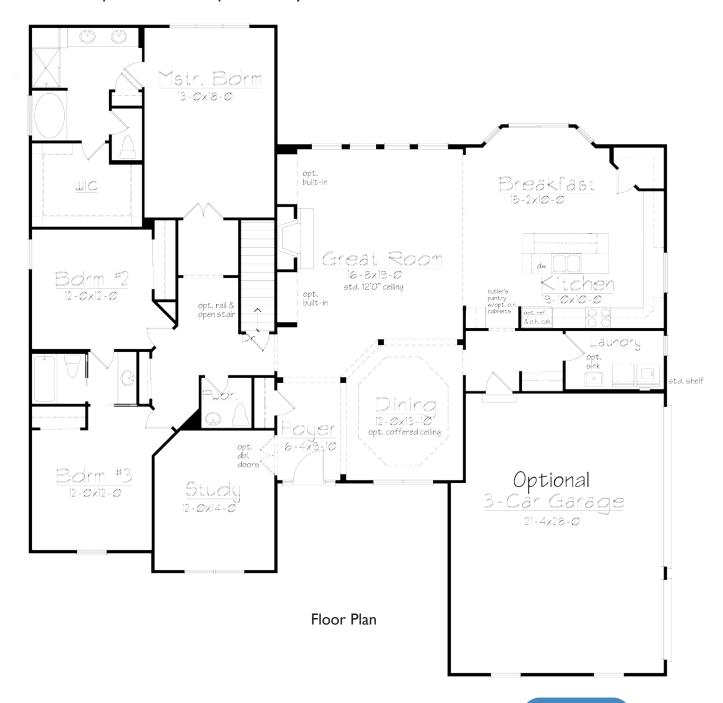


French Chateau



THE LINDELL

Designer Portfolio
3 Bedrooms | 2-1/2 Baths | 2,513 sq. ft.



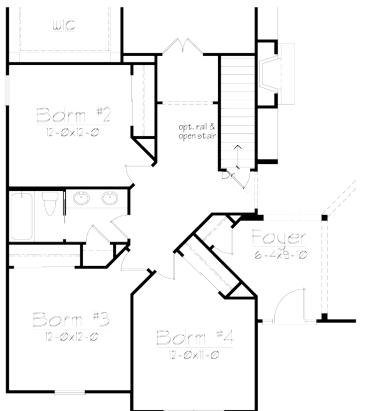
The floor plans and renderings, including driveway location and landscaping, are the artist's conception of the architectural drawings and may vary from actual construction. Features shown will vary by elevation design, options & portfolio selected. All dimensions are approximate. The elevations illustrate optional features. All information, including features, prices and special promotions subject to change without notice. Please consult a feature sheet and DH Custom Homes representative for additional information. 190501





THE LINDELL

Designer Portfolio
3 Bedrooms | 2-1/2 Baths | 2,513 sq. ft.



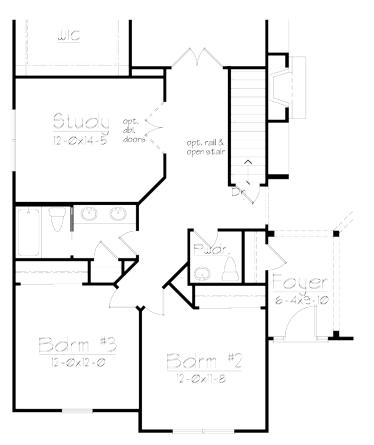


Optional Bedroom # 4 & Powder Room

The floor plans and renderings, including driveway location and landscaping, are the artist's conception of the architectural drawings and may vary from actual construction. Features shown will vary by elevation design, options & portfolio selected. All dimensions are approximate. The elevations illustrate optional features. All information, including features, prices and special promotions subject to change without notice. Please consult a feature sheet and DH Custom Homes representative for additional information. 190501







Optional Alternate Study

